AH54-15-BSG



15" 2-Way Stadium Horn System 50° x 40°



AH54-15-BSG

Features

- Efficiency Rating of 104dB (1 W/1 M)
- 250 Watts Power Handling
- Maximum Output of 128dB (Rated Power @ 1 M)
- Constant Directivity Design Offers Controlled Coverage of 50° Horizontal by 40° Vertical (2kHz Octave Band)
- Excellent Low Frequency Response Down to 80Hz (–5dB) Provides Bass You Can Feel
- Driver Compliment Includes a 15" Cast Frame Woofer with a Concentrically Mounted 1" Exit Compression Driver Coupled to a 50° H \times 40°V HF Horn
- Full Range Frequency Response of 75Hz 17kHz (± 5dB)
- Easy, Weather Resistant Connection Via Parallel 4 Pole Terminal Strip
- 8Ω Nominal System Impedance (70.7V Operation Via Optional Atlas Sound Model AF140 Transformer)
- Heavy Duty Stainless Steel Mounting Bracket (Included) Allows for Easy
 Installation to Most Any Flat Surface
- Three Forged Eyebolts Also Included for Suspended Installation

Applications

Atlas Sound model AH54-15-BSG stadium horn is ideal for directional sound distribution where full range reproduction, maximum intelligibility, and high sound pressure levels are required. Applications include football stadiums, sports arenas, baseball fields, convention centers, and auditoriums.

Weather resistant construction features of the AH54-15-BSG include a multiple screen configuration to prevent moisture from damaging internal components.

A perforated aluminum screen covers the large horn mouth, a secondary screen is in place forward of the high frequency driver, and a third tightly perforated screen protects the 15" cast frame woofer.



1601 JACK MCKAY BLVD. ENNIS, TEXAS 75119 U.S.A. TELEPHONE: (800) 876-3333 FAX (800) 765-3435

Installation

A heavy-duty stainless steel "C" style mounting bracket is included with the AH54-15-BSG to allow easy mounting to most any flat surface. Three drop forge eyebolts are also pre-installed (2-front of horn plus 1-rear for "pull-up") for suspension mounting via load rated wire rope. (Use caution when suspending any object overhead. Refer to installation manual for more details).

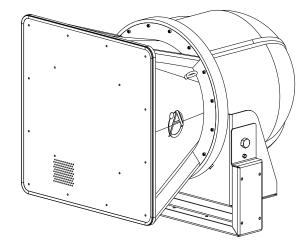
The AH54-15-BSG includes a parallel wired, weather resistant 4 pole terminal block connector on the underside of the device for easy hook-up and daisy chain wiring to other AH54-15-BSG's. If 70.7V/100V operation is required the optional Atlas Sound AF140 autoformer may be used. NOTE: Due to the full range operation capabilities of the AH54-15-BSG 70.V/100V operation although possible, is discouraged. Better frequency response and amplifier dampening factor can be realized by using large gauge (#10 to #12) home runs and series/parallel hook-up wiring at the head end location with direct coupled, low impedance amplifiers. Generally speaking, this improvement of frequency response and amplifier dampening factor is worth the sacrifice of line loss over distance - especially if transformer insertion loss at the loudspeaker location is considered.

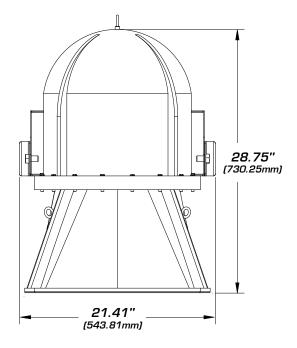


AtlasSound.com 1/4

Specifications

Power Rating	250 watts (45V) RMS 350 watts (53V) Peak
Sensitivity (1 W / 1 M)	104dB SPL (70Hz – 17kHz ½ octave bands)
Frequency Response	75Hz - 17kHz (±5dB)
	Dispersion: 50° x 40°
Impedance	8Ω Nominal
Minimum Impedance	5.6Ω @ 9000Hz Nominal -6dB Minimum
Height	23.75" (603.25mm)
Width	21.41" (543.81mm)
Depth	30.07" (763.78mm)
Shipping Weight	87 lbs (39.5kg)
Driver Type	1" HF & 15" LF





Architect & Engineer Specifications

Loudspeaker shall be Atlas Sound Model AH54-15-BSG or approved equal.

Loudspeaker shall be a 2-way design incorporating an environmentresistant housing.

Loudspeaker shall include a 15", horn loaded, cast frame woofer housed in a 2296 cubic inch (1.3 feet³) enclosure and an integral, concentrically mounted 1" exit compression driver coupled to a constant directivity high frequency horn. The three pole (18dB/octave) dividing network crossover frequency shall be 1.4kHz. The dividing network shall include a poly switch protection circuit for the high-frequency component.

The loudspeaker system shall be capable of providing a sound dispersion angle of 50° horizontal by 40° vertical in the 2kHz octave band.

Rated power shall be 250 watts based on EIA Standard RS-426B*

Enclosure shall be UV-resistant, steel reinforced, low pressure injection molded fiberglass and shall include a 3 stage multiple mesh filter system for weather and rodent resistance:

- A. Large 20-gauge perforated aluminum screen on front mouth assembly.
- B. 100 x 100 weave stainless steel mesh between HF horn and HF driver.
- C. 100 x 100 weave stainless steel mesh over 15" woofer.

Sensitivity shall be 104dB SPL (75Hz to 17kHz 1/3 octave bands) measured at a distance of one meter on axis with a one watt input.

Overall frequency response shall be 75Hz to 17kHz (±5dB).

The loudspeaker shall include a stamped and formed, 12-gauge stainless steel mounting bracket assembly for surface mounting and three M8 drop forged eyebolts for suspension mounting.

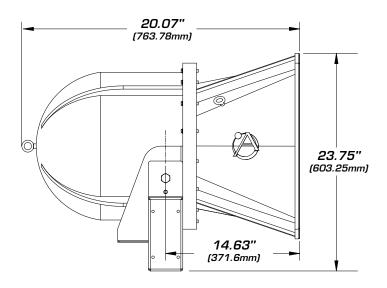
The input section located on the bottom rear of the loudspeaker shall include a parallel wired 4 pole terminal block connector (1+ & 1- to input, 2+ & 2- provided as a through connection)

Nominal impedance shall be 8Ω .

Dimensions shall be: Height: 23.75" (603.25mm)

Width: 21.41" (543.81mm) Depth: 30.07" (763.78mm) Weight: 87 lbs (39.5kg)

*EIA test spectrum is applied for eight hours. (This procedure provides a rigorous test of both thermal and mechanical failure modes.)

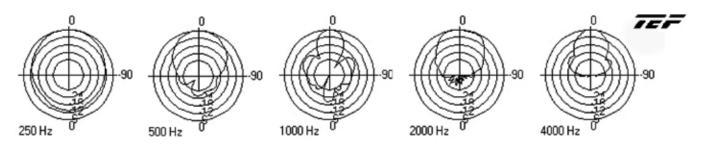




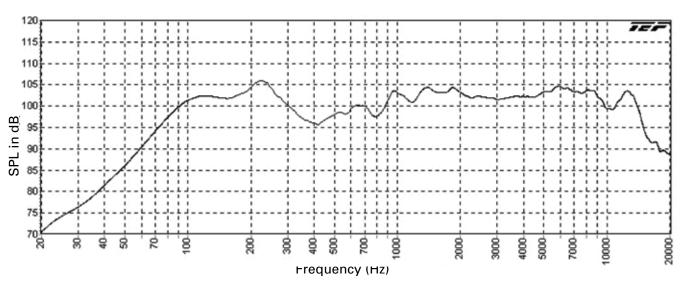
1601 JACK MCKAY BLVD. ENNIS, TEXAS 75119 U.S.A. TELEPHONE: (800) 876-3333 FAX (800) 765-3435

AtlasSound.com 2/4

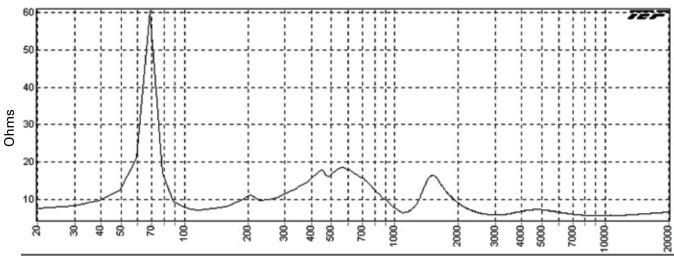
AH-54-15-BSG Vertical Polars (Normalized to Zero on Axis) (-6dB)



AH-54-15-BSG Frequency Response



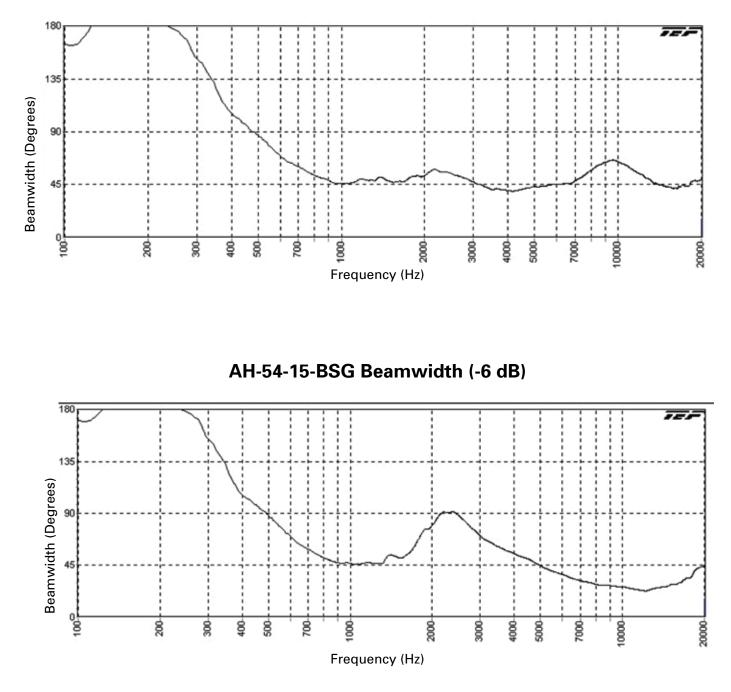
AH-54-15-BSG Impedance



Frequency (Hz) Octave Smoothing = 30.0%



1601 JACK MCKAY BLVD. ENNIS, TEXAS 75119 U.S.A. TELEPHONE: (800) 876-3333 FAX (800) 765-3435



AH-54-15-BSG Horizontal Beamwidth (-6 dB)



1601 JACK MCKAY BLVD. ENNIS, TEXAS 75119 U.S.A. TELEPHONE: (800) 876-3333 FAX (800) 765-3435